



Desalting valve type H-ASV2-...

Application and function

The motor actuated desalting valve type H-ASV2 is used for continuous and automatic draining of saline boiler water.

Technical basic equipment

Constructions: H-ASV2-0 as globe valve

H-SV2- with sampling valve

H-ASV2-2 with 12 mm cutting ring connection for sampling pipe

Acutator MC163

- Micro controller actuated
- Automatic self-adjustment during commissioning
- Wear-resistant odometer system (reverberation sensor)
- Undetachable stroke storage in the EEPROM
- External status signal possible for manual timing
- Error recognition during continuous operation (in case of obstruction through foreign impact)
- Cap can be put on in 4 positions, 90° locking, no screws required
- Safety position during actuation of a binary signal (Frost protection)
- Actuator has protective insulation at 230 Vac

Materials:

- Valve housing: cast steel GS-C25N
- Spindle sealing: graphite
- Inner parts: needle cone and screwed seat made of hardened CrNi steel

Available (optional) versions

- Special voltage: 24Vdc or 115Vac
- Protection IP65

Technical data

Valve

Allowable pressure	PS	[bar]	32				
Nominal diameter	DN		15	20	25		
Leak rate	0,01% of kvs-value						
kvs-value			0,16 - 2,5				

Actuator MC163

Voltage	[Vac]	230 +6%/-10%			
Frequency	[Hz]	50/60 5%			
Coupling force	[kN]	1,3			
Coupling time [s/mm]		adjustable on site; 411, 6			
Hub	[mm]	max. 30			
Power consumption	[VA]	max. 14			
Operating mode	EN 60034-1	S3-50% ED c/h 1200			
Protection	EN 60529	IP54			









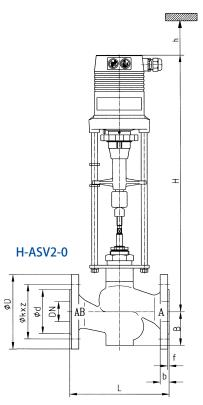
Actuator MC163

All. ambient temperature	[° C]	0 up to +50
Weight	[kg]	~ 2,4
Maintenance		low maintenace
Limit switching		dependent on load

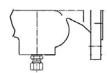
Continuous control:

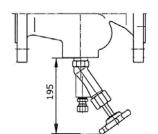
Since the density and thus also the salinity of the boiler water increases by the constant evaporation process in the steam boiler, the salinity of the steam boiler must be held in accordance with the valid regulations of the boiler manufacturer in order to avoid damages of the plant. You can achieve this by draining continously a certain boiler water quantity. With the increasing salinity also the conductivity of the boiler water rises. This conductivity is controlled by the combination of a conductivity probe type EL22 with a conductivity limiter type FLB1. The conductivity limiter FLB1 sends a signal between 4-20 mA (according to the the conductivity) to the universal controller type KS40-1. Then the KS40-1 takes over the regulation of the water quantity to be drained and thus controls the desalting valve type H-ASV2.

PS [bar]	DN	L	~ H	ø D	øk	Z	ø d	b	f	h	Hub
32	15	130	437	95	65	4x14	45	14 16	2	200	20
	20	150		105	75		58				
	25	160		115	85		68				



H-ASV2-2





H-ASV2-1